Verification Everywhere: Security, Dependability, Reliability

Lenore D. Zuck Usable Verification, May 25, 2011

"Trustworthy" Protocols: NTLM

- A suite of Microsoft security protocols
- Proves authentication, integrity, confidentiality
- Had been replaced by Kerberos unless it can't:
 - domain controller unavailable/unreachable
 - client is not Kerberos capable
 - user remotely authenticating over the web

• Vulnerable to a credential forwarding attack

"Trustworthy" Protocols

🖆 Chrome File Edit View History Bookmarks Window Help			
🔴 🙆 🗅 The NTLM Authentication Pra 🛪 🕒 cn.cs.unibas.ch/people/tm/a א ראמית הישראלית למדעים 🕒 א א הלאומית הישראלית למדעים 🕒 א א א הלאומית הישראלית למדעים 🕒 א א א הלאומית הישראלית למדעים 🕒 א א א הלאומית הישראלית למדעים א א א א א א א א א א א א א א א א א א א			
← → C ③ davenport.sourceforge.net/ntlm.html			
4 Unknown	0x000000f		
The operating system build can be found by running "winver.exe"; it should give a string similar to:			
Version 5.1 (Build 2600.xpsp_sp2_gdr.050301-1519 : Service Pack 2)			
This yields an OS Version structure of "0x0501280a000000f":			
0x05	(major version 5)		
0x01	(minor version 1; Windows XP)		
0x280a	(build number 2600 in hexadecimal little-endian)		
0x000000f	(unknown/reserved)		

Note that the OS Version structure and the supplied domain/workstation are optional fields. There are three versions of the Type 1 message that have been observed

- Version 1 -- The Supplied Domain and Workstation security buffers and OS Version structure are omitted completely. In this case the message ends after the in the Open Group's ActiveX reference documentation (Section 11.2.2).
- 2. Version 2 -- The Supplied Domain and Workstation buffers are present, but the OS Version structure is not. The data block begins immediately after the se
- Version 3 -- Both the Supplied Domain/Workstation buffers are present, as well as the OS Version structure. The data block begins after the OS Version st 2000, Windows XP, and Windows 2003.

The "most-minimal" well-formed Type 1 message, therefore, would be:

```
4e544c4d53535000010000002020000
```

This is a "Version 1" Type 1 message containing only the NTLMSSP signature, the NTLM message type, and the minimal set of flags (Negotiate NTLM and N



Researcher Warns of NTLM Security Vulnerability

August 16, 2010 By eSecurityPlanet Staff Submit Feedback » More by Author »

S

Reflection

ise: Access control and priving OS: Linux (Any), UNIX (Any), Windows (Any)

Security

Security researcher Marsh Ray says a 15-year-old vulnerability in NT LAN Manager (NTLM) and NTLMv2 is continuing to put organizations at risk.

"Awareness of the protocol vulnerability dates back to 1996 and it has been the topic of several presentations over the years at various Black Hat security conferences, Ray says," writes The Register's Dan Goodin.

advertised as

3. RECOMMENDA

"But a raft of software packages, including WebKit, Samba, and Mozilla titles, continue to be plagued The by the problems, in large part because fixes tend to limit themselves to specific attack vectors at the htp:// expense of comprehensiveness," Goodin writes. "And that means that the flaw is likely of benefit to weed by the target user, will cause the target user's browser to forward NTLM authenticated requests to another application. wet user, will cause the target user's browser to forward NTLM authenticated requests to another application. endo black-hat hackers." μCk¬.. ••• Www.mozilia.org/security/announce/2009/mfsa2009-68.html security/announce/2009/mfsa2009-68.html error security/announce/2009/mfsa2009-68.html security/announce/2009/mfsa2009/m Ise: Access control error

mote Users Conduct Authentication

Why??

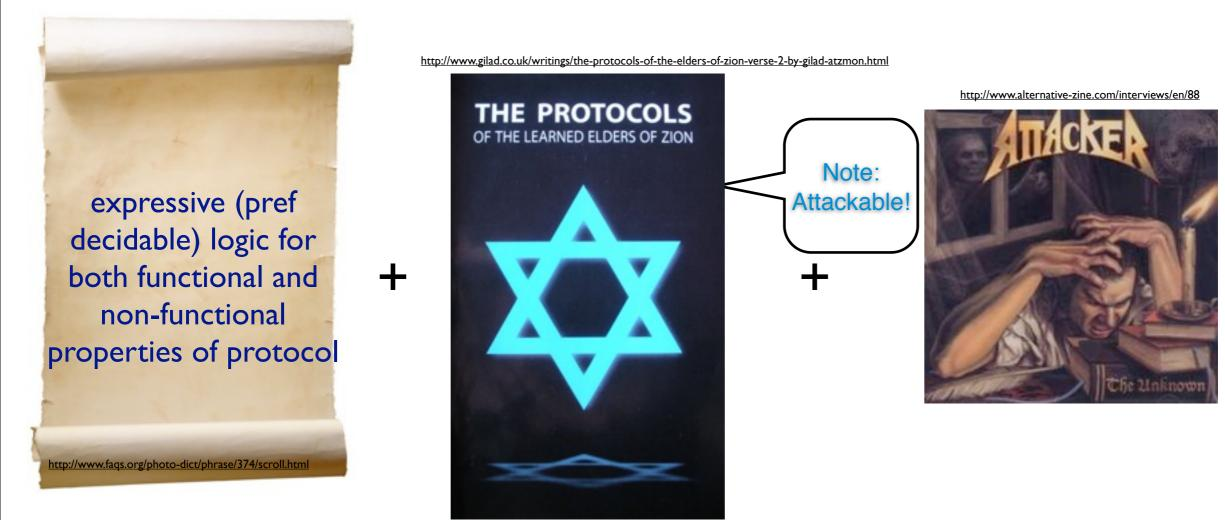
- Protocols not carefully designed (hard to obtain exact specs from English description)
- Protocols not formally verified ("we may never get a secure system, and we surely won't unless we verify it")
- Bugs take a long time to identify (usually long after deployment)
- Patching breaks backward compatibility
- and we lack ...

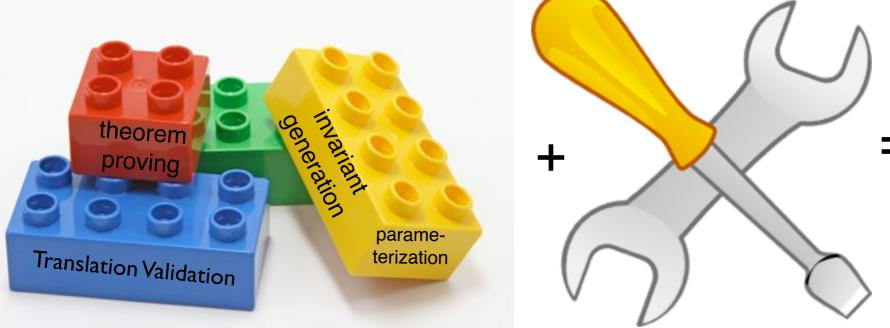
We lack

- Integration of verification methodologies
 - that operate on networks
 - that incorporate functional and non-functional properties
 - that implementations follow specifications
 - that check backward compatibility
- Agreed upon language(s) to formally specify the security properties we require from systems that can be verified
- Formal assumptions of attacker and attack models

Road Map

http://www.lstpositionmarketing.com/blog/?Tag=Twitter%20tools





Fully verified protocols robust against security attacks

On What There Is

- Tools to verify security protocols (Avispa, Athena, Scyther, ProVerif)
 - Cannot be easily accommodated to work on arbitrary topologies and arbitrarily large messages
- Handcrafted tools for particular protocols [Pereira, Paulson]
- Bugs found even on verified protocols (TLS)
- Implementation sometimes break security (side-channel attacks) [Bleichbaher, Kocher]

Missing: General tools to verify protocols on any topology, careful specifications of protocol requirements and attack model, proofs that implementations do not introduce new flaws

What Formal Methods offer

A variety of methodologies to help verification of:

- Protocols (arbitrary, even dynamic, topology and number of participants) even in case of attacks on network*
- Stepwise refinement (functional and non-functional properties)*

Theorem provers that allow integration of proofs about mathematics with proofs about software

On Refinement

- Techniques apply to high-level abstractions
- But it's actual code we want to verify
- Existing techniques can help verify that properties are preserved at refined code, but
- Unlike many properties, security flaws can pop up at the lower level implementation (e.g., Kocher attack on RSA) and may require new methodologies (to show that security is preserved)

Preview

- Similarities between fundamental problems in FM and security
- Verification of network security protocols is (probably) attainable using more research and a combination of (numerous!) existing tools
- The lack of formal requirements and formal (executable) specification is a major obstacle
- The model of the attacker needs be clearly defined (per protocol)
- (As in SE) Combining development and verification processes facilitates correct verified design (Design for Verification)
- Tools for security verification need to be integrated with "standard" verification tools if we are to obtain a full-fledged verification tool

An Example (where everything is needed...)

Secure RideSharing (Iskander, Lee, Mossé)

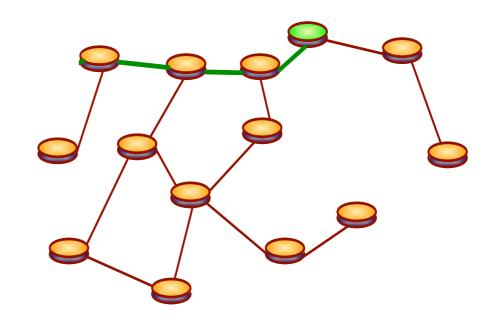
A protocol for dynamic Wireless Sensor Networks to carry out secure data aggregation to a sink node.

Protocol should satisfy:

- Privacy
- Fault tolerance
- + Exact aggregation during fault-free operation

Secure RideShare

- Ad-hoc sensor network
 - Sensors are limited
 - bandwidth
 - storage
 - power
 - computation

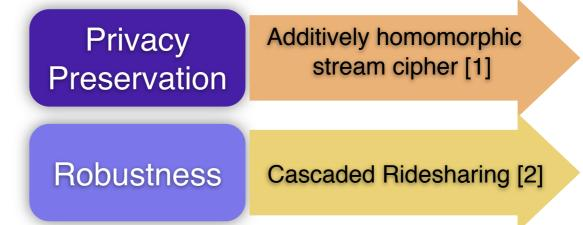


Goal



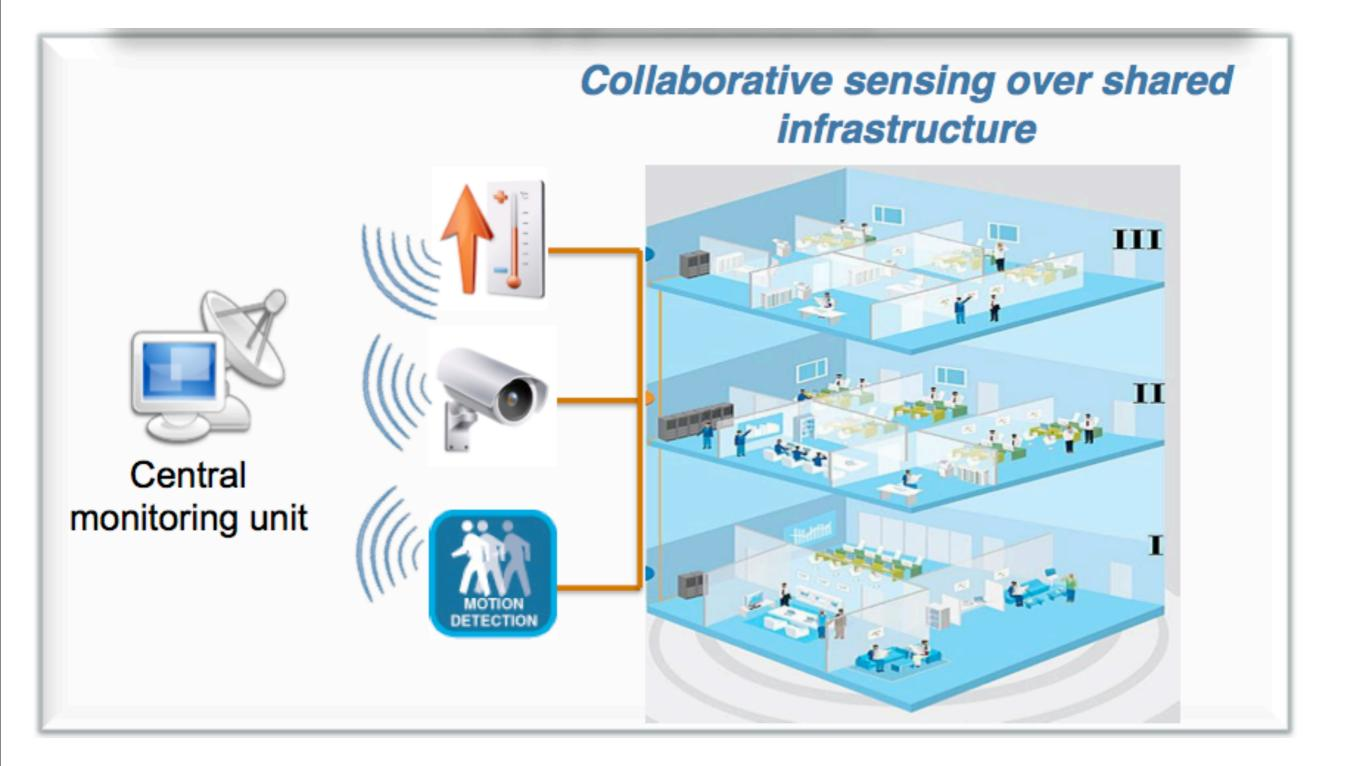
Formal verification permeates system: distributed resource allocation security sensing power management real-time trusted join/leave (In)voluntary promotion/demotion reliable delivery of data & results



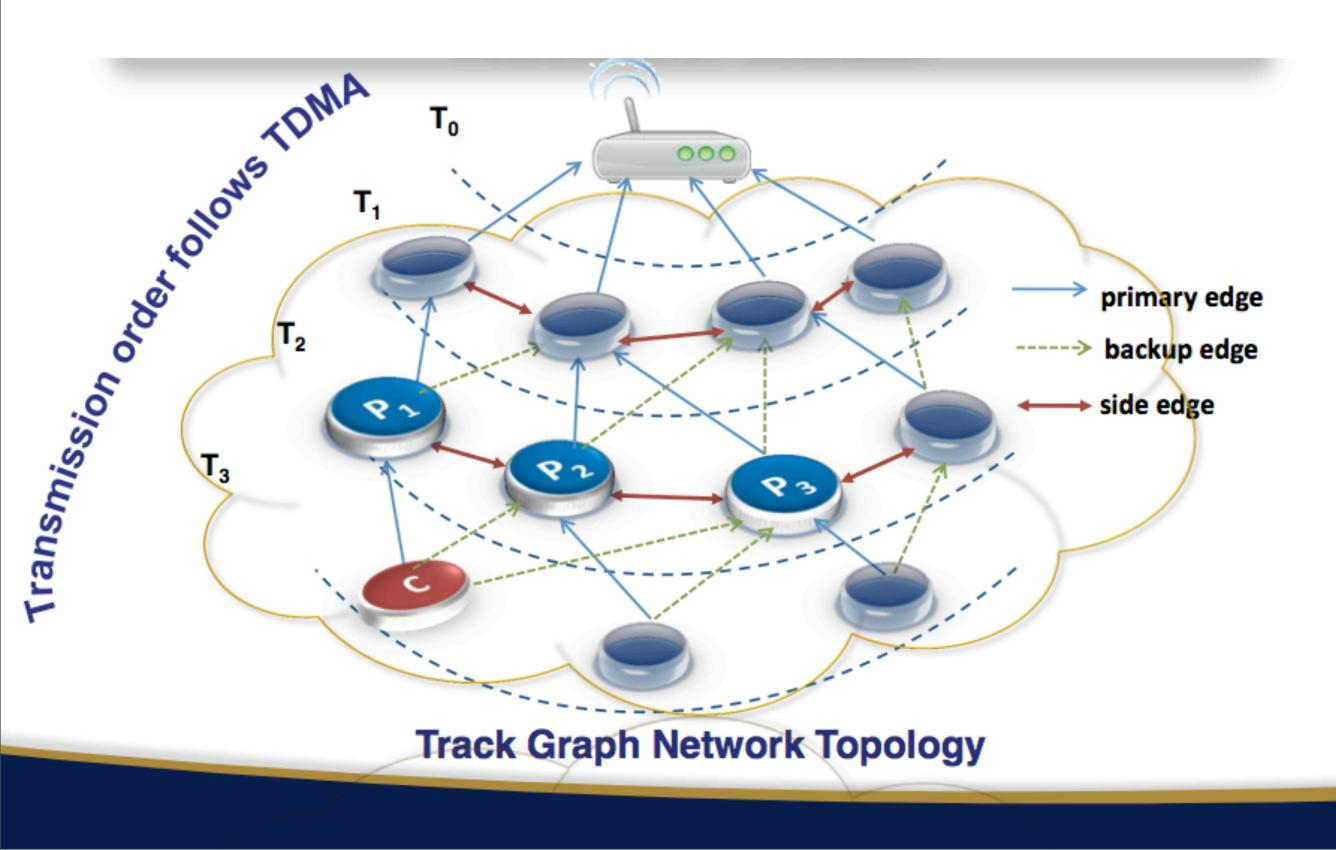


[1] Casteluccia, Chan, Mykletun, Tsudik 2009[2] Gobriel, Khatab, Mossé, Brustoloni, Melhem 2006

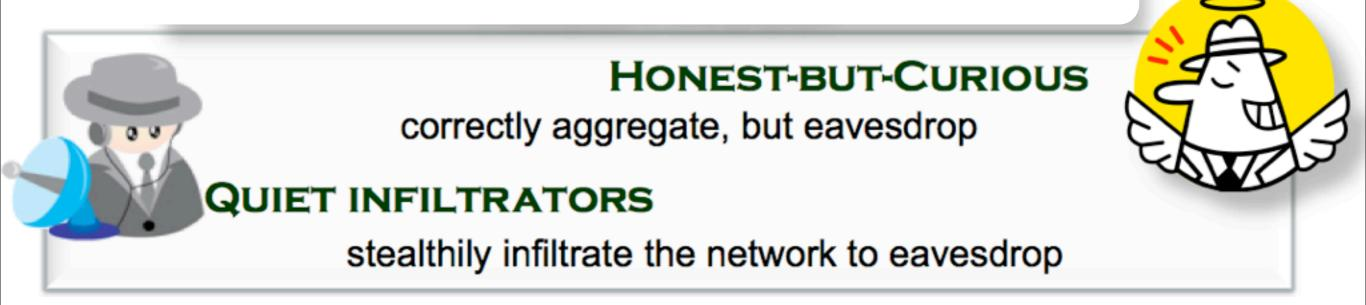
Applications



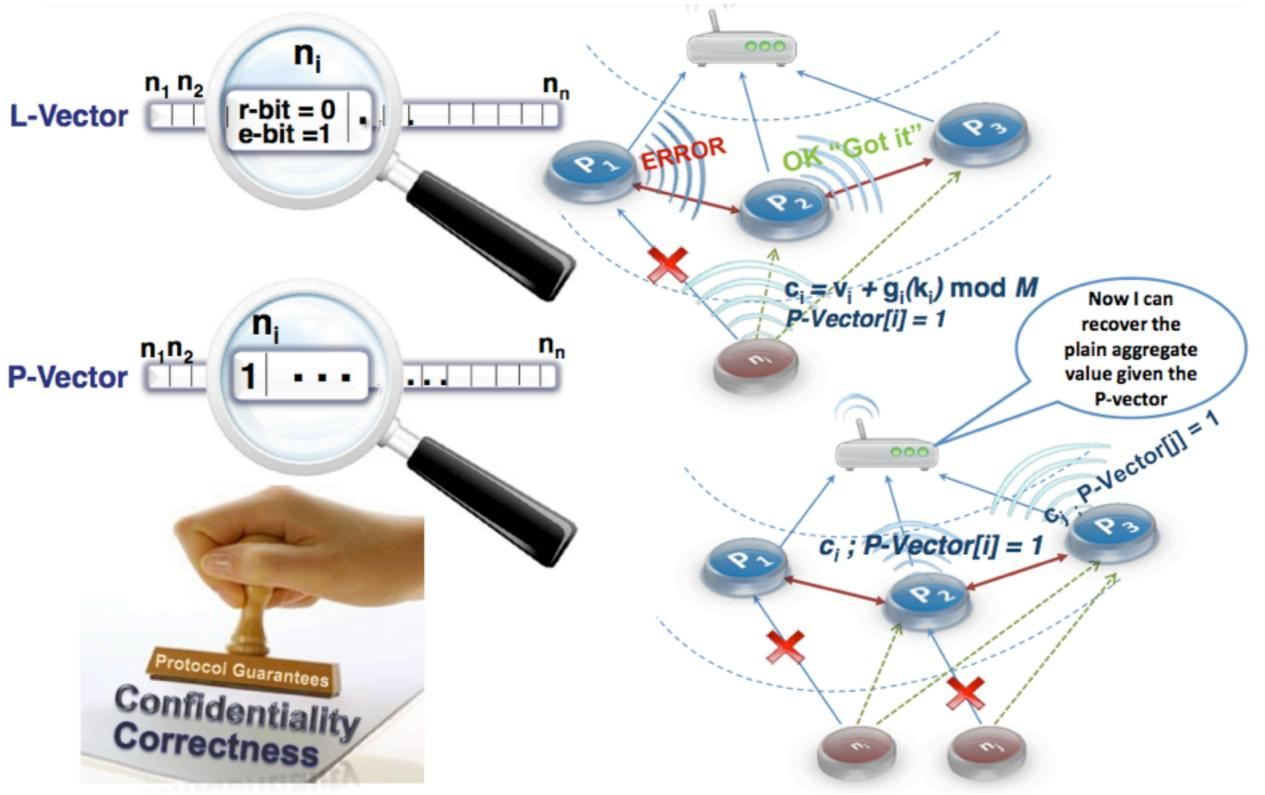
Network Model



Attack Model



Protocol (rough outline)



Protocol (rough outline)

- Each sensor n_i encrypts its value v_i as c_i = v_i + g_i(k_i) mod M, and sets its corresponding bit in the P-Vector
- 2. The resulting c_i values are aggregated using the Cascaded RideSharing protocol, which results in the sink receiving the value C = $\Sigma_i c_i \mod M$
- The sink computes the aggregate key value K=Σ_i g_i(k_i) mod M for each i in P-vector
- 4. The sink extracts the final aggregate value $V = \sum_i v_i = C K \mod M$

And it started here...

Algorithm 1: Aggregation and routing algorithm run	Algorithm 2: Final aggregation and decryption	
by sensors within the network	algorithm used by the data sink	
$ \begin{array}{l} \textbf{input} : PC, BC, SP, v \\ A := 0; \\ P := \bar{0}; \\ L.r := \bar{0}; \\ L.e := \bar{0}; \\ \textbf{if } v \text{ NOT NULL then} // \text{ Aggregate own value} \\ & A := A + v + g_{ID}(k_{ID}) \mod M; \\ P[ID] := 1; \\ \textbf{end} \\ L := revL(SP); \\ \textbf{foreach Child } C \text{ in } PC \cup BC \text{ do} \\ & \textbf{if } rev(A_c, P_c) \text{ from Child } C \text{ then} \\ & \textbf{if } C \in PC \text{ OR } (C \in BC \text{ AND } L[C].e = 1 \text{ AND} \\ L[C].r = 0) \text{ then} \qquad // \text{ Aggregate the} \\ & \text{received values} \\ & A := A + A_C \mod M; \\ & P := P \text{ OR } P_c; \\ & L[C].e := 1; \\ & \textbf{end} \\ & \textbf{end} \\ \end{array} $	input : PC output: $FinalA$ A := 0; $P := \bar{0};$ K := 0; FinalA := 0; foreach Child C in PC do $\begin{vmatrix} if rev(A_c, P_c) from Child C \text{ then} \\ A := A + A_C \mod M;$ $P := P \text{ OR } P_c;$ end end foreach bit set to '1' in P do $ K := K + g_i(k_i) \mod M;$ end $FinalA := A - K \mod M;$	
end Transmit (A, P, L) ;		
$\operatorname{Hallslin}(A, I, D),$		

With the properties:

Theorem 1 (Confidentiality): During the execution of the protocol described by Algorithms 1 and 2, no sensor (except the sink) can learn the value of the readings reported by any other sensor, nor the value of any intermediate aggregate value.

Theorem 1 follows directly from the semantic security of the cipher used by Algorithms 1 and 2 and the fact that each sensor node shares a unique key with the sink.

Theorem 2 (Correctness): Under the assumption of "honest but curious" or "quiet infiltrators" attack nodes, the protocol described by Algorithms 1 and 2 includes each sensor reading at most one time during the aggregation process. Further, the sink node is able to correctly identify the sensors that contributed to this aggregate, generate the resulting aggregate key, and recover the correct result.

What does a proof look like?

Formalize (abstract, if needed) program/protocol [transition system]

Formalize property [Temporal Logic]

Invent (divine?) auxiliary constructs

Conclude: Property

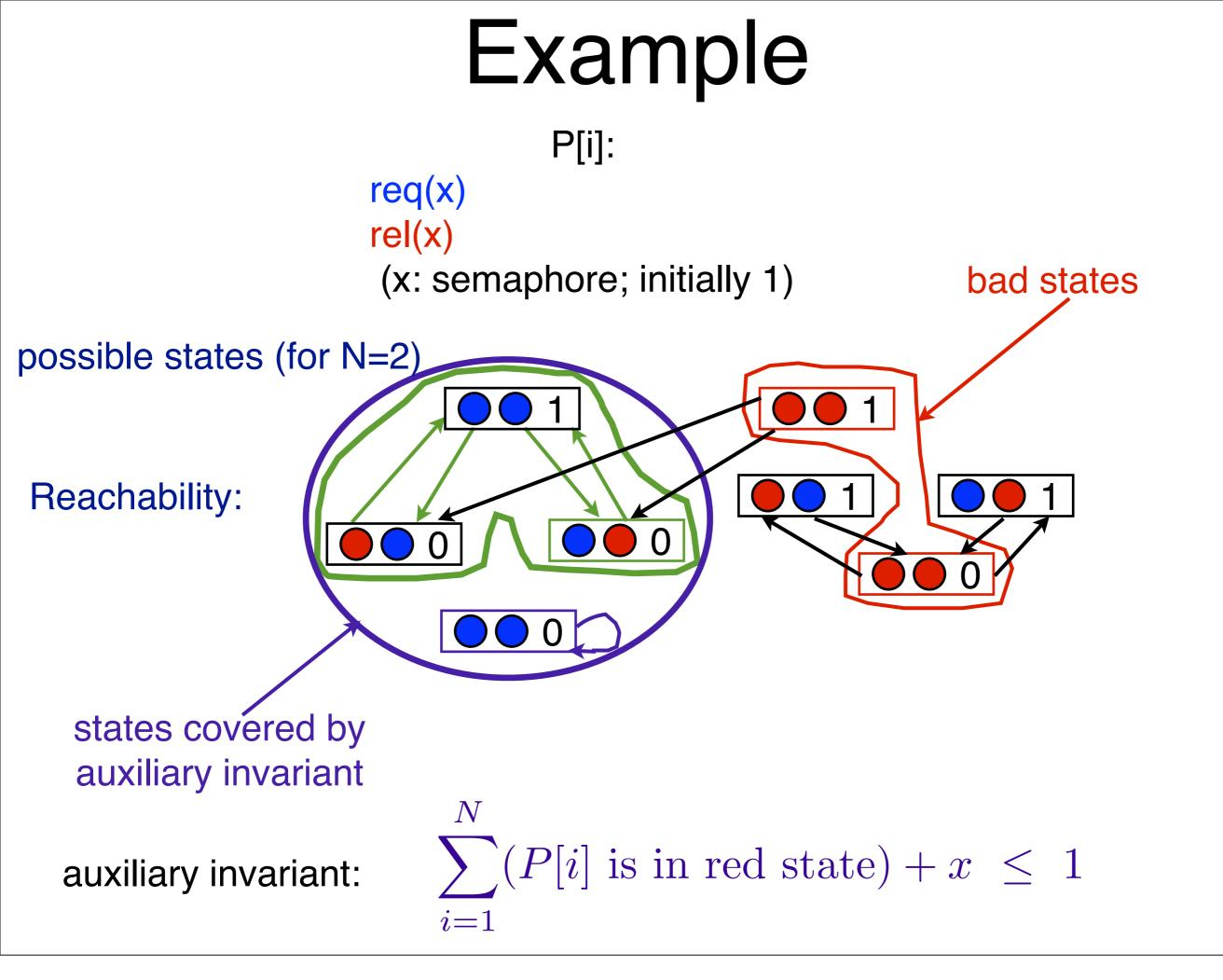
Safety

- System often associated with "good" and "bad" states
- Safety: the system is always in a good state
- Invariance: safety properties that can be described by "state assertions"
- every safety property can be reduced to an invariance property
- Invariance properties are perhaps the most important properties one may wish to prove on systems!
- They capture properties like "within a given amount of time, something good must occur", "there is no security violation", &c

How to prove Invariance

- Inductive invariant: true at initial state, and preserved in every step
- INV rule: construct an auxiliary invariant, show that it's inductive and implies "good"

- (Why do we need the auxiliary invariant? because inductiveness may be hard to show on real system)
- (Auxiliary inductive invariants can be viewed as an abstraction of the reachable states)



Back to RideShare

Fault tolerance, power/timing, and correct aggregation of the P-vectors are all safety properties

Sample property: If

- 1. attackers can only eavesdrop
- 2. for sufficiently long time (so that information can propagate from leaves to sink) there are no changes in topology (but possibly for a single link failure)

Then within a given time bound the sink node receives the "correct" information

Parameterized Systems*

• A parallel composition of N (finite-state) processes where N is unknown

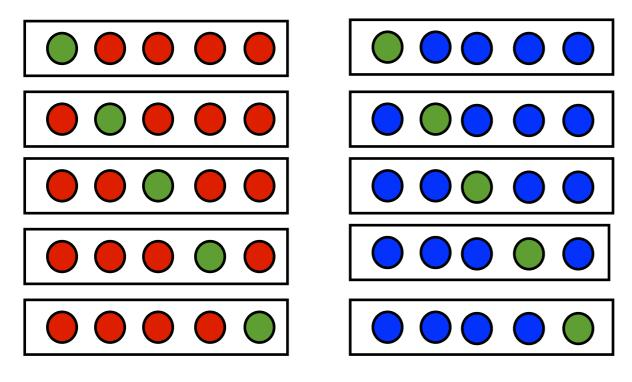
 $\mathsf{P}_1 \: || \: \mathsf{P}_2 \: || \: \mathsf{P}_3 \: || \: \bullet \bullet \bullet \: || \: \mathsf{P}_{\mathsf{N}}$

- Proofs requires auxiliary constructs parameterized on N
 - For safety, an *inductive invariant*
- Invisible Invariants: derive constructs for general N by abstracting from the mechanical proof of a particular N
 - under-approximation can yield over-approximation
 - Proofs can be done entirely using finite-state model checking, w/o explicitly generating the auxiliary constructs

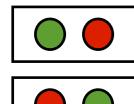
*Joint work with Amir Pnueli and students (main ideas in [ZP04])

Generating an Invariant

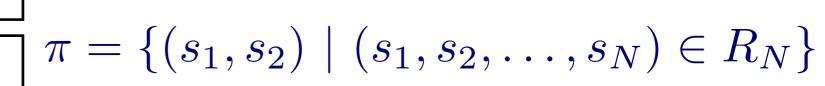
1. Compute the reachable states R_N for a fixed N (say N=5)



2. Project onto a small subset of processes (say {1,2})





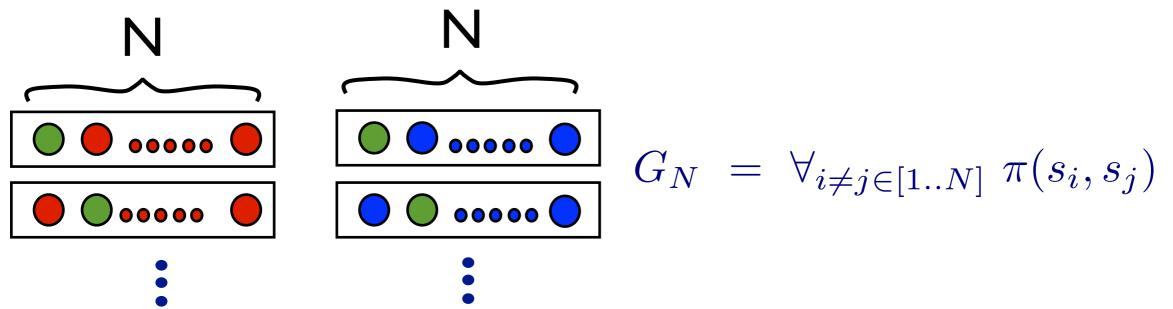


Generating an Invariant

2. Project onto a small subset of processes (say {1,2})

$$\begin{array}{c} \bullet \bullet \\ \bullet \bullet \\ \bullet \bullet \\ \bullet \bullet \\ \bullet \bullet \end{array} \end{array} \pi = \{ (s_1, s_2) \mid (s_1, s_2, \dots, s_N) \in R_N \} \\ \bullet \bullet \\ \bullet \bullet \\ \bullet \bullet \end{array}$$

3. Generalize from two to N, to get G_{N}



4. Test whether G_N is an invariant for all N

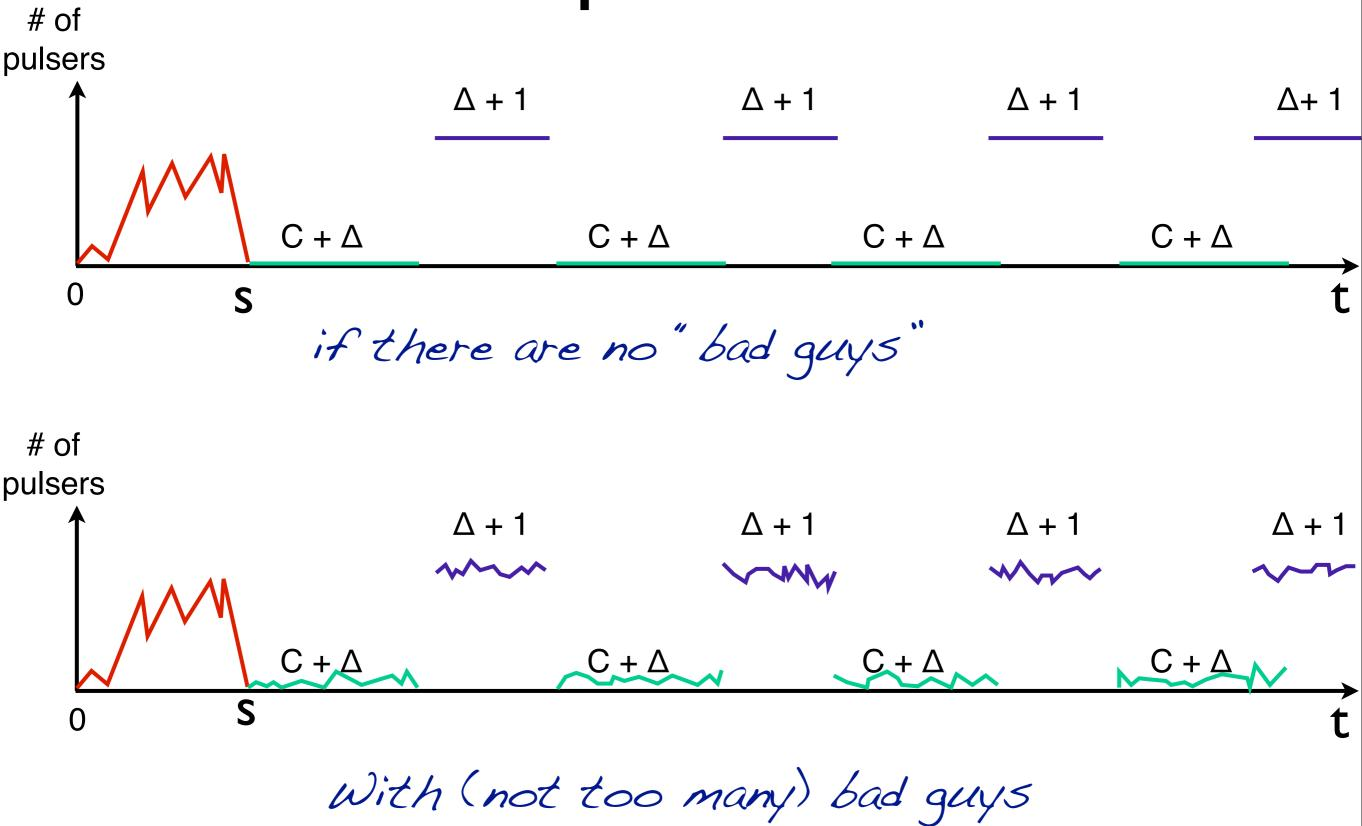
Checking Inductiveness

- Small Model Theorem:
 - If there is a counterexample with N>M there is a counter-model with N≤M
 - Suffices to check inductiveness for N≤M

Thus, both invariant generation and invariant checking amount to finitestate model checking

However, doesn't apply to all cases (and Abstract Interpretation does!)

Example: Pulser



Pulser: Protocol and specs

Protocol:

$$\begin{split} P[i] ::= & G ::= \\ & G ::= \\ & G := \\ & If \forall i. \neg fault[i] \rightarrow count[i] \leq 0 \\ & for all [i] \rightarrow count[i] \leq 0 \\ & for all [i] \rightarrow count[i] > 0 \\ & for all [i] \rightarrow count[i] > 0 \\ & for all [i] \rightarrow count[i] > 0 \\ & for all [i] \rightarrow count[i] > 0 \\ & for all [i] \rightarrow count[i] > 0 \\ & for all [i] \rightarrow count[i] > 0 \\ & for all [i] \rightarrow count[i] > 0 \\ & for all [i] \rightarrow count[i] > 0 \\ & for all [i] \rightarrow count[i] > 0 \\ & for all [i] \rightarrow count[i] = \\ & for all [i] \rightarrow count[i] \rightarrow count[i] = \\ & for all [i] \rightarrow count[i] = \\ & for all [i] \rightarrow count[i] = \\ & for all [i] \rightarrow count[i] \rightarrow count[i] = \\ & for all [i] \rightarrow count[i] \rightarrow count[i]$$

Property:

$$\diamondsuit \square ((\neg pulse \land \bigcirc pulse) \rightarrow \bigwedge_{t=1}^{\Delta+1} \bigcirc^t pulse \land \bigcirc^{\Delta+2} \neg pulse \land$$
$$(pulse \land \bigcirc \neg pulse) \rightarrow \bigwedge_{t=1}^{C+\Delta} \bigcirc^t \neg pulse \land \bigcirc^{C+\Delta+1} pulse)$$

But, it didn't start there...

/* executed repeatedly at each beat */ Algorithm Large-Cycle-Pulser 1. for each $i \in \{1, .., \Delta\}$ do execute the i^{th} round of the \mathcal{BBB}_i protocol; 2. (a) if Counter > 0 then $Counter := \min\{Counter - 1, Cycle'\};$ WantToPulse := 0;(b) else WantToPulse := 1;3. if $\mathcal{V}(\mathcal{BBB}_{\Delta}) = 1$ then (a) do PULSE; (b) Counter := Cycle';4. for each $i \in \{2, ..., \Delta\}$ do $\mathcal{BBB}_i := \mathcal{BBB}_{i-1};$ 5. initialize a new instance of \mathcal{BBB} , $\mathcal{BBB}_1 = \mathcal{BBB}(WantToPulse)$.

Theorem 1. The Large-Cycle-Pulser algorithm is a $[\Delta, \Delta + Cycle']$ -PULSER.

How to Verify

 Verification of Protocols (arbitrary, even dynamic, topology and number of participants) even in case of attacks

Parameterized Verification

Verification of stepwise refinement (of functional and non-functional properties)

Translation Validation

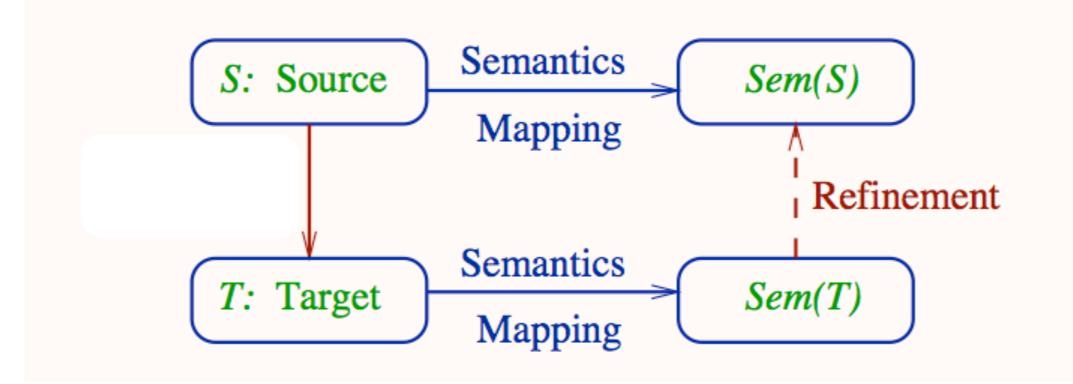
Translation Validation

- Originally proposed as part of the Safety Critical Embedded Systems project (1995-1998), where all validation/verification occurred at high levels and correct design automatically "translated" into C
- Had to verify the translation!
- Evolved to:
 - TV of optimizing compilers for Intel's ORC compiler
 - MicroFormal @ Intel: tool to verify backward compatibility of microcode

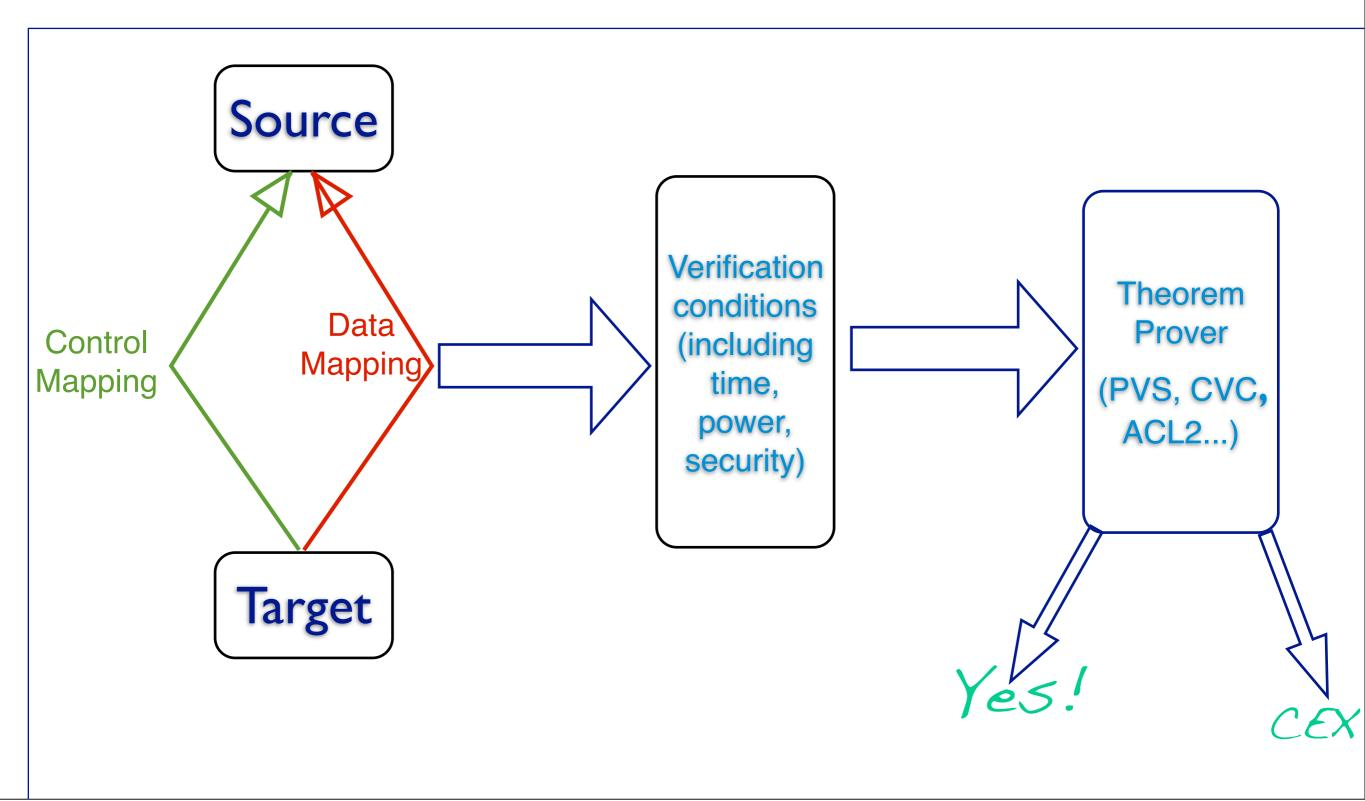
Translation Validation

- Verification of translatOR is often infeasible
 - "translator" (compiler) may be proprietary, compiler may evolve over time (so its verification may become useless), provides an independent cross check
 - "translator" may be human!
- Instead of verifying translator, verify each translation!!
 - has constant run-time additional cost (justifiable)
 - usually doable because source and target are similar (in case of optimizing compilers, there are a known set of optimizations)

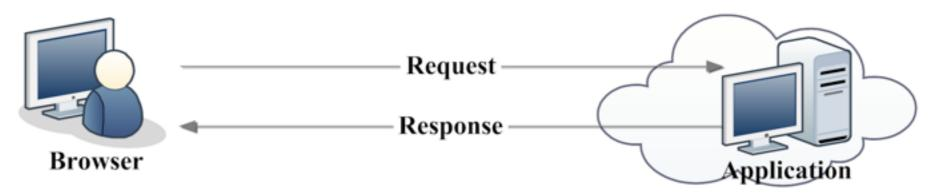
T.V. : Idea (1)



T.V. : Idea (2)

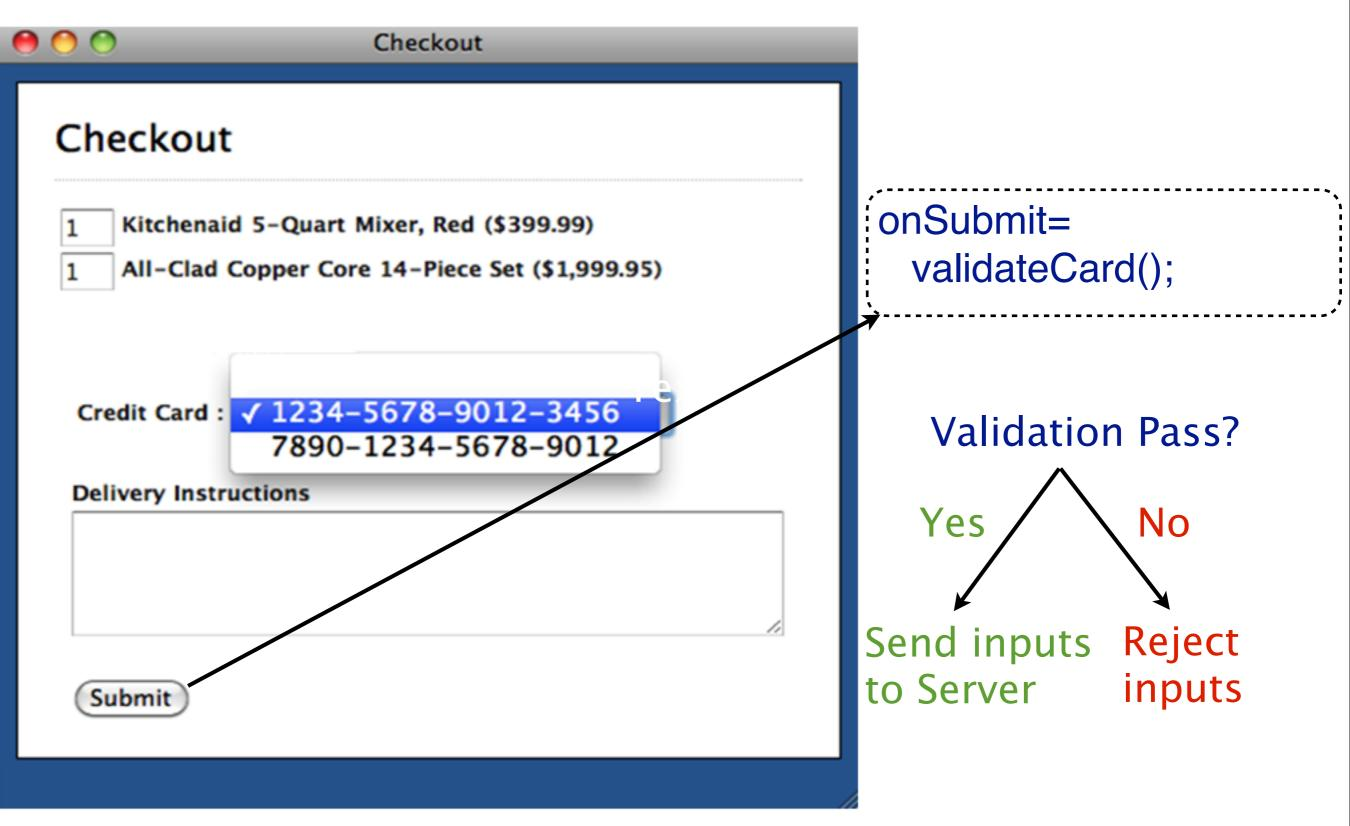


Example: Client/Server



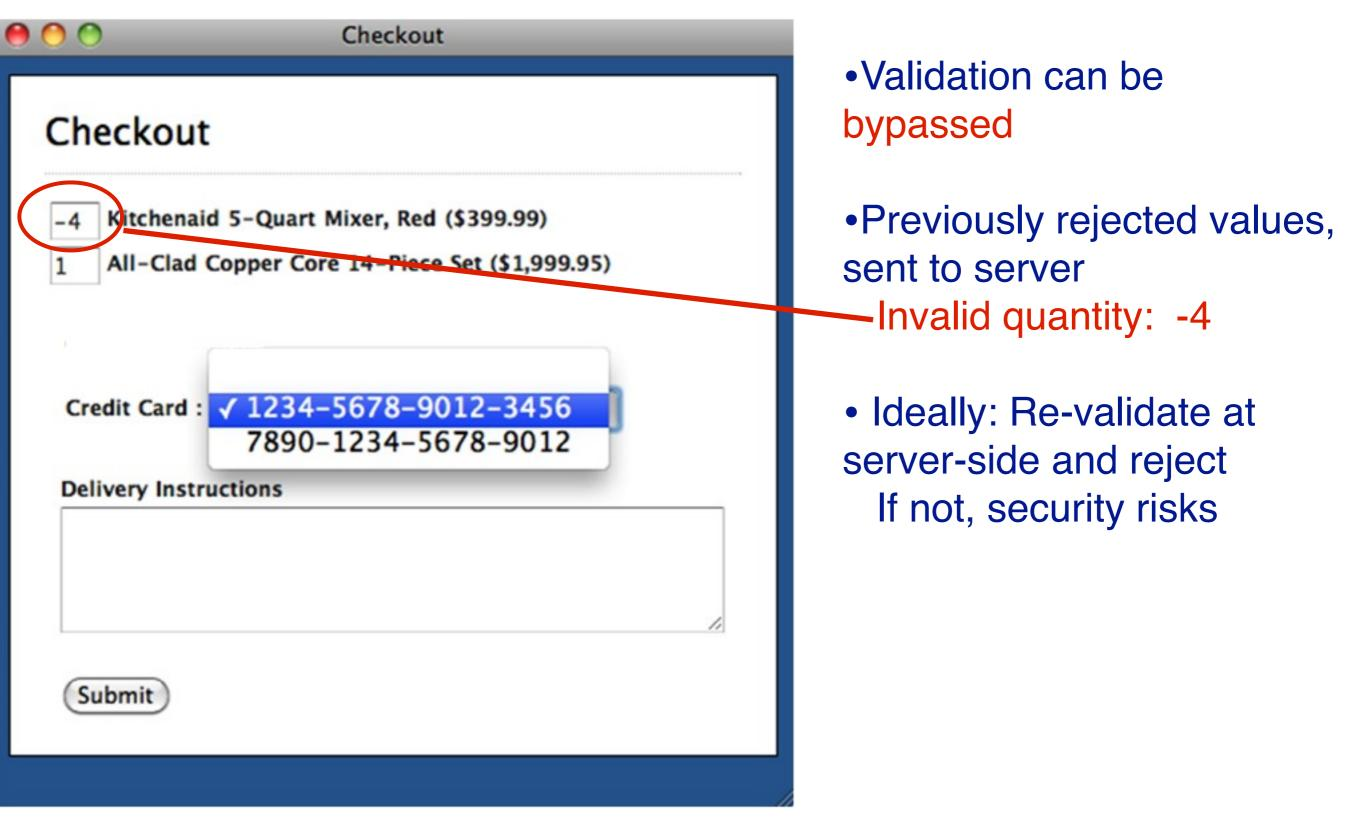
- Web applications need toValidate user supplied input
- Reject invalid input
- Examples:
- "date/month combination is invalid"
- "Credit card number is exactly 16 digits"
- "Expiration date of Jan 2009 is not valid"
- Validation traditionally done at server: round trip, load
- Popular trend: Browser (client) validation through JavaScript

Client Side Validation using JavaScript



Problem: The user interacting with website can attack the client !

Problem: Client is Untrusted Environment



Applying TV on Example

Client

Server

cost := 0Cost := costok := trueOk := trueFor every i in listIf !valid(cc)cost := cost + quan[i] x cost[i]then Ok := falseif quan[i] < 0</td>then ok := falseIf cc not in listNeed to verify: $Cost = cost \land Ok = ok$ then ok := falseNeed to verify: $Cost = cost \land Ok = ok$

Counter Examples: $\begin{array}{l} quan[1] < 0 \ \land \neg ok \ \land Ok \\ (cc \ not \ on \ list) \ \land \neg ok \ \land Ok \\ \neg valid(cc) \ \land \ ok \ \land \neg Ok \end{array}$

How to Overcome?

- Use Translation Validation to show that every check performed by the client is also performed by the server
- (Of course) needs to be done automatically
 - The code of client and server is usually in different languages – we successfully dealt with a similar issue in MicroFormal by translation into an intermediate representation language (IRL)
- Can then automatically (or almost fully-automatically) patch server and repeat TV

Conclusion

- Security NEEDS formal methods
 - The stakes are high: security protocols have bugs
 - Many (some recently developed) FM techniques are not incorporated in security verification:
 - Verification of network protocols
 - Verification of refinement
 - Integration of proofs techniques
- Attacker needs to be formally specified
- We have many techniques in FM that can assist
- Much research is needed to obtain reliable security

What's Next?

- Develop methodologies, supported by tools, to formally verify secure network protocols
- DARPA project:
 - formally verify the secure RideSharing protocol
 - apply to expanded network topologies (using D4V)
- Automatic patching of servers (or cloud)
- Data sanitization (for testing purposes, e.g.)
- Verification of smartgrid controllers